

EUROPEAN SERVICES FORUM Importance of Trade in Services in the EU Economy Facts & Figures



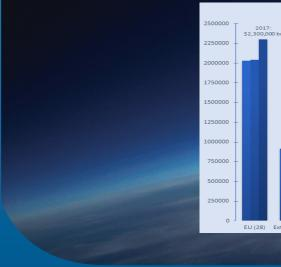


EUROPEAN TRADE IN SERVICES STANDS FOR: 24% EU GDP

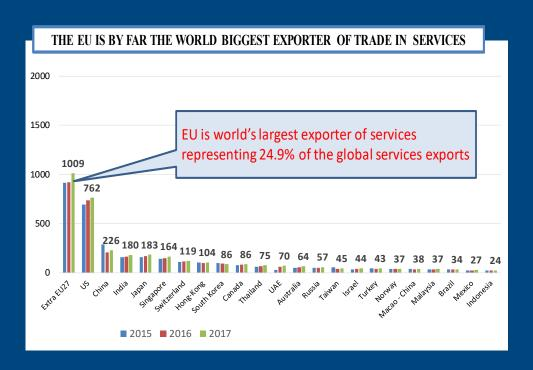
EUROPEAN TRADE IN SERVICES STANDS FOR:

22m JOBS IN THE EU

Exported €912bn SURPLUS= 191 BIO



Invested 87% FDI STOCKS INSIDE EU



Trade in Services & GDP





274 billion euros are exported and imported in the transport sector accounting for 17.5% of EU services trade



239 Bio

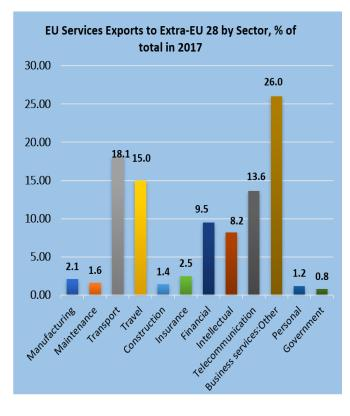
239 billion euros are exported and imported in the travel sector accounting for 15.4% of EUservices trade

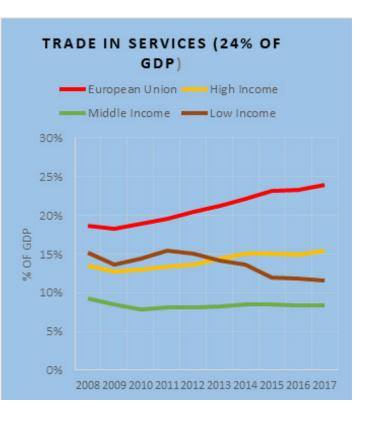


(434 Bio

434 billion euros are exported and imported in the other businesses sector accounting for 25.6% of EU services trade



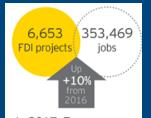




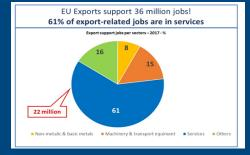
Trade in Services & Jobs

EXPORT & JOBS

EU Exports support 36 million jobs in 2017. 61% of export-related jobs are in services, That makes 22 million services jobs!

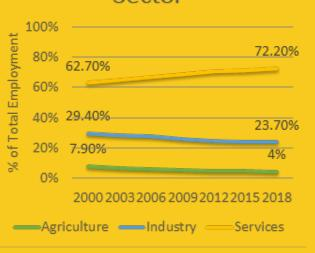


In 2017, **Europe** secured FDI projects up 10% over creating **353,469 jobs**.



Services also drive employment growth. In the EU, services account for over 70% of employment. Within the EU, services accounted for 62.7% of employment in 2000, by 2018 this figure had risen to 72.2%.

EU Employment by Worldbank Sector



....

Trade in Services 8 Investments

FDI is vitally important in enabling businesses to produce efficiencies via new technological developments and know-how brought in by investing companies. Furthermore, external investment is often crucial in developing new infrastructure that can require considerable sums of capital and expertise, particularly important for developing countries. FDI is also crucial for gaining access to new markets where a commercial presence may be needed. For European companies, expansion abroad through foreign direct investment can help European service providers to reach more consumers, ultimately creating new jobs and support competition within the EU and bringing new expertise to the business.

FDI INWARD & OUTWARD BY SECTOR

9.3 trillion

9 177

2016

9.3

2017



NET FDI OUTWARD 2013-2017

TRILLION EUROS

8 936'

Year

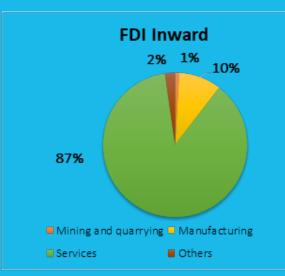
Increase of 35%

6.9 trillion

6.922

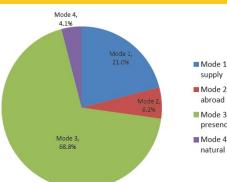
7.816

2014



Modes of Supply



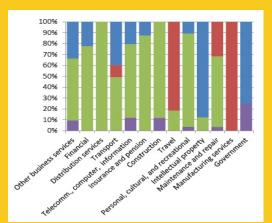


Mode 1: Cross-border supply Mode 2: Consumption

Mode 3: Commercial presence

Mode 4: Presence of natural persons

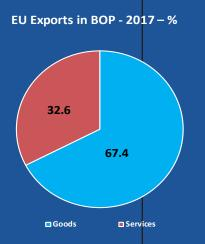
in the second



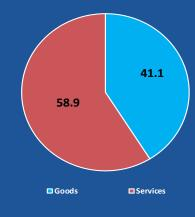
Linu

Importance of Trade in Services

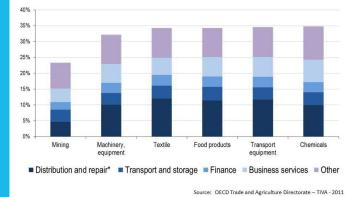
Comparison between BoP & TiVA



EU Exports in TiVA - 2016 - %

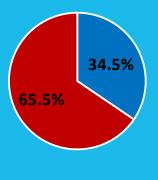


Share of services in Manufactured products



Services are important to manufacturing

Share of Services in Exports of Manufactured Goods (in Value added) - 2016

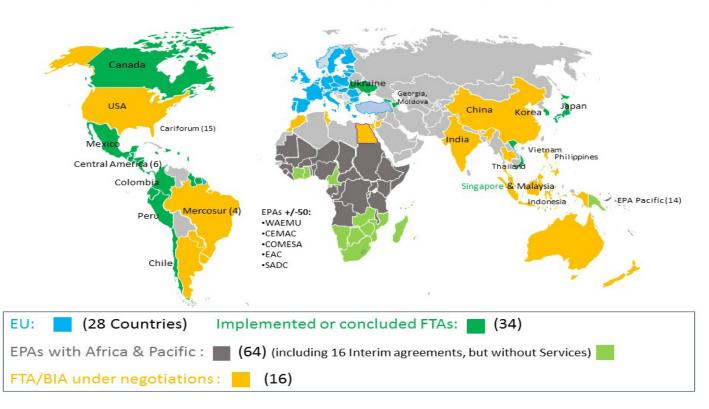


Services Goods



Most advanced FTAs are with Canada & Japan

The EU Canada CETA agreement and EU-Japan EPA offer improved conditions for services' suppliers, greater mobility for company employees, and a framework to enable the mutual recognition of professional qualifications, as well as elements of greater legal certainty for exporting and investing, and some new business opportunities in various services sectors.



Map of EU Bilateral Trade Agreements – April 2019



SERVICES TRADE AND BARRIERS

PROTECTIONISM & LIBERALISATION

Despite the economic justifications for services liberalisation, services suppliers continue to be negatively impacted by discriminatory trade regimes in many countries. Barriers to services trade include:

- Barriers to commercial establishment (including foreign ownership caps and join venture obligations).
- Restrictions on types of commercial presence (branch / subsidiary) and number and type of services that can be provided.
- ✤ Discriminatory registration requirements and licensing procedures.
- Nationality and residency requirements.
- Economic needs tests and discriminatory treatment advantaging domestic compa over foreign companies.
- Closed sectoral market access.
- Non-Tariff Barriers (NTBs) such as technical barriers and complex regulatory environments.



Contact us to find out more about ESF and how to become a member...

EUROPEAN SERVICES FORUM

Pascal Kerneis European Services Forum Avenue de Cortenbergh 168 B-1000 Brussels T: +322 230 75 14 E: esf@esf.be

Follow us @EUServicesForum www.esf.be



This brochure was facilitated by Hume Brophy Communications www.humebrophy.com